3D RECONSTRUCTION OF MAIZE PLANTS IN THE PHENOVISION SYSTEM Simon Donné¹, Hiep Quang Luong¹, Stijn Dhondt^{2,3}, Nathalie Wuyts^{2,3}, Dirk Inzé^{2,3}, Wilfried Philips¹ ¹iMinds - IPI - UGent, ²PSB - VIB and ³Plant Biotechnology and Bioinformatics - UGent







Phenotyping for the assessment of plant responses to environmental stress

Plant phenotypes spring forth from the interplay between the genetic constitution and a plant's environment . Different genotypes respond to rough environmental conditions to a greater or lesser extent. Crop improvement benefits from their characterization.

The aim of the research is to phenotype the responses of maize grown under soil water deficit conditions, in plant growth and physiology. We obtain a 3D model of the maize plant, as well as denoised spectra in the visible-near and shortwave -infrared range from top-view data.








The PHENOVISION system

PHENOVISION is a high-throughput plant phenotyping system for crops under greenhouse conditions. A conveyor belt system transports crops between automated irrigation stations and imaging cabins.

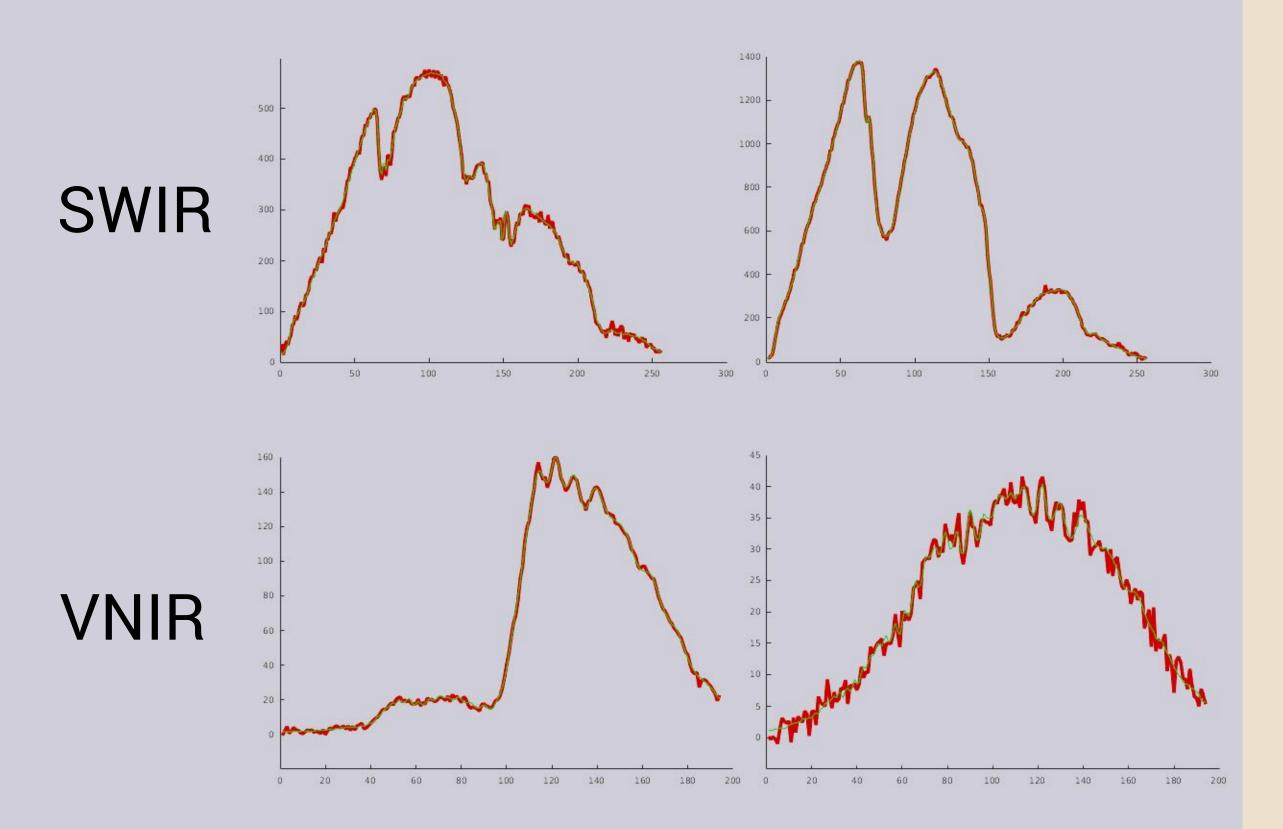
The imaging cabins capture three modalities:
1) all-round visual-spectrum
2) thermal infrared measurements
3) visible-near and shortwave-infrared spectra








Hyperspectral denoising



3D reconstruction



Deep learning segmentation



Through spatial coherency and spectral sparsity constraints, denoised versions of the spectra are estimated.



Growth during development



Simon Donné is a PhD student affiliated with the TELIN department at Ghent University, at the research group "Image Processing and Interpretation" (IPI). His research focuses mostly on multi-view camera algorithms, specifically on depth estimation and scene reconstruction.

+32 9 264 32 70 sdonn@telin.ugent.be



inds BAHAMAS ICON project

Simon Donné, IPI Group St.-Pietersnieuwstraat 41 B-9000 Ghent, Belgium